



905 Router

The 905 Router uses an Ethernet connection (10/100 Mb/s) to control a local DALI network.

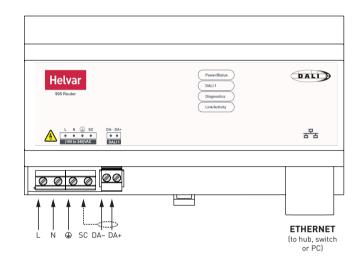
Basic functionality is available out of the box without any programming. Helvar's Designer software allows for advanced configuration and functional programming of the router.

The system provides energy-saving features via presence detection and daylight harvesting. Further automation can be achieved through scheduled events.

A PC can be connected to the system for diagnostics and logging purposes if required, but there is no need for PC control in daily operation, as all data is stored within the system itself. The elimination of a central controller ensures that no single point of failure can cause a total system shutdown.

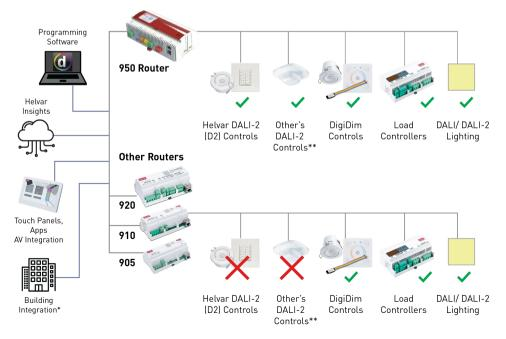
Key Features

- · Support for 64 DALI devices.
- Certified DALI-2 Single Master DALI-2 Lighting (Control Gear), not DALI-2 controls (Control Devices)
- Built-in real-time clock.
- Can be networked together to form large scalable systems.
- Provides local as well as central control if required.
- Compatible with other Helvar routers (910/920/950).
- Integration with other building systems.
- Universal supply input.



Inputs and Outputs

Example Solution Diagram

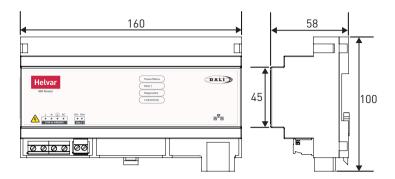


^{*} Gateways required ** Product dependent, ask local Helvar representative

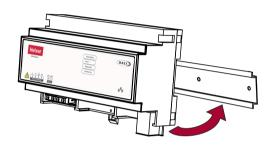


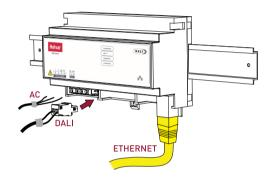


Dimensions (mm)



Installation





Technical Data

Connections	
Mains cable:	Solid core up to 4 mm ² Stranded up to 2.5 mm ²
DALI cable:	2-wire mains rated, 0.5 mm² – 2.5 mm² Max. length: 300 m @ 1.5 mm²
Ethernet:	1 × RJ45 10/100 Mb/s, Cat 5E up to 100 m (Auto MDI/MDI-X crossover)

Electrical data	
Mains supply:	100 VAC – 240 VAC (nominal)
	85 VAC – 264 VAC (absolute)
	45 Hz – 65 Hz
Power consumption:	13 VA (DALI subnet fully loaded)
Power circuit protection:	External protection max. 10 A.
	Earth mandatory.

DALI output supply	
DALI-OUT current:	1 × 240 mA (guaranteed) 1 x 250mA (maximum)
	, , , , , , , , , , , , , , , , , , , ,

Mechanical data	
Dimensions:	9U – 160 mm × 100 mm × 58 mm
Weight:	250 g
Mounting:	DIN Rail. Keep mains and DALI wiring separate from Ethernet cable.
IP code:	IP30 (IP00 at connectors)

Operating and storage conditions		
Ambient temperature:	0 °C to +40 °C	
Relative humidity:	Max. 90 %, noncondensing	
Storage temperature:	-10 °C to +70 °C	

Conformity and standards		
Conformity:	C E CA	
DALI data transfer:	DALI-2 Application Controller (Single Master) parts 101, 103	
EMC emission:	EN 55032 Class A	
EMC immunity:	EN 55024	
Safety:	EN 61347-2-11	
Environment:	Complies with WEEE and RoHS directives.	